# **Course Introduction**

ECE-GY 6023: WIRELESS COMMUNICATIONS

PROF. SUNDEEP RANGAN





### **People and Time**

Professor: Sundeep Rangan, <u>srangan@nyu.edu</u>

- Office Hours: Mondays 11am-12pm
- □TA: Syed Hashim Ali Shah, <u>shs515@nyu.edu</u>
  - Ask for all questions regarding homeworks and labs

Online lectures: All lectures will be made available on YouTube.


- $^{\circ}\;$  Listen to these whenever you like
- Zoom class time: Tuesday 2 to 4:30pm
  - $^\circ~$  Go over problems and labs
  - Attendance is optional





### What is Wireless Communications?

Any communication of information via electromagnetic radio waves without a conductor







### Wireless Communications Examples





Cellular base stations



WiFi Access points

#### Bluetooth devices



Smartphones



Wireless sensors

Satellite communications







### Many New Applications are Coming



□Wireless connectivity can provide:

- Portability and mobility
- High data rates or low delay
- Ubiquitous access to cloud services and data

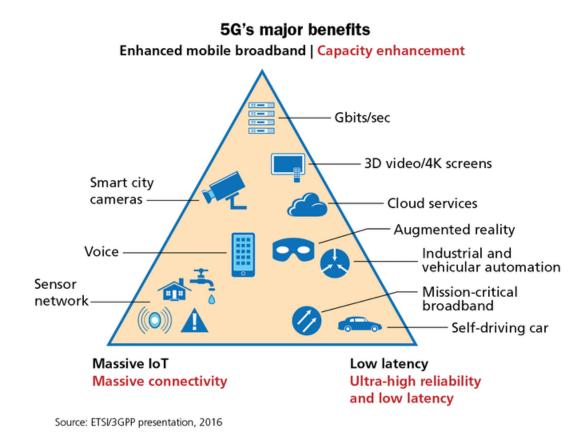
Virtually every electronic device can benefit from wireless connectivity!







### 5G and Wireless Evolving Today





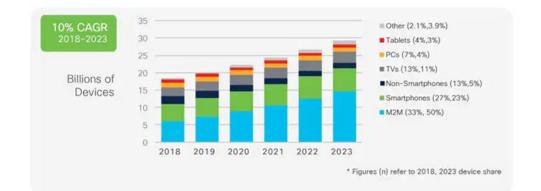
Photos from Sam Rutherford, Wind, Sleet, and Dead Zones: My Quest to Map Chicago's Spotty 5G

Trial results in VZ 5G Chicago network

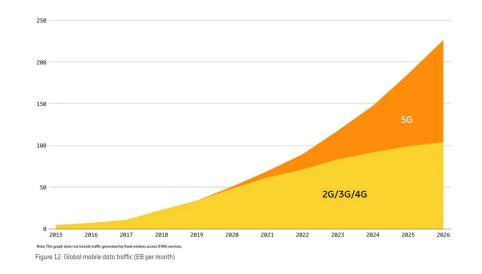




### Wireless Continues to Grow



By 2023: >25 billion wirelessly connected devices -Cisco Annual Internet Report (2018–2023)

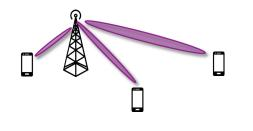


#### By 2026:

- $\circ~~$  54% of cellular traffic will be 5G
- $^{\circ}$  > 200 EtaBytes / month =  $10^{6}$  TB
- -Ericcson Mobile Data Traffic Outlook

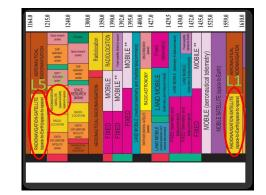


### **Key Challenges for Wireless**



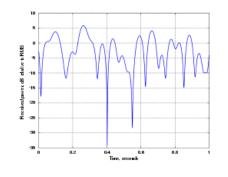
### Interference and multiple users

Wireless signals radiate in all directions



#### Limited spectrum

Licensed and unlicensed communications





#### Fading and propagation

Signals have limited range

Channel quality fluctuates in time with motion

#### Power consumption

Limited battery and processing





### **Course Learning Objectives**

Mathematically model and simulate wireless propagation

- Antennas, EM waves
- Multipath channels, statistical models, multi-antenna systems

Simulate and build simple wireless transceivers

- Filtering, synchronization, equalization, coding, ...
- MAC and network layer protocols
- Connect it all together for a simple end-to-end system

Analyze and optimize the system

- Define and measure key performance metrics
- Model impairments in the channel and devices

Describe and analyze commercial wireless systems in use today

• 4G, 5G cellular systems, WiFi, many others





### **Pre-Requisites**

Graduate-level class intended for MS and PhD students in Electrical Engineering

Also of interest to:

- $\,\circ\,$  Working engineers in the field
- Related areas: Robotics or vision

Graduate probability and digital communications

- NYU students: ECE-GY 6013 Digital communications
- Basics of modeling key components: mixing, synchronization, sampling, equalization, channel coding

10


Probability: Random variables and random processes

#### Programming:

- Exercises are in MATLAB and Python
- Any programming experience is probably suitable




### **Supplementary Texts**




Up-to-date information theoretic perspective


TANDON SCHOOL OF ENGINEERING



EM from wireless comm perspective. Great material on high-speed RF



Classic text on antennas



Encyclopedic reference for wireless

□No required text, but there are many good references



### GitHub

#### All material can be found on GitHub: <u>https://github.com/sdrangan/wirelesscomm</u>

- Lecture slides
- Links to lecture videos
- In-class MATLAB exercises
- Problems and labs
- Clone this repository
- □Pull to get latest material
- □ Solutions to problems and labs:
  - Given to NYU students enrolled in class

#### ECE-GY 6023. Introduction to Wireless Communications

This repository is currently a collection of lecture material for ECE-GY 6023 Introduction to Wireless Communications at NYU taught by Prof. Sundeep Rangan. The class is intended to be for MS and PhD students in Electrical Engineering. Right now, only a small amount of material is available, but we are hoping to add more over the course of the semester.

#### **Pre-requisites**

The course assumes you are familiar with digital communications at the graduate level. There are many resources for digital communications, including some lecture notes I created for the NYU class.

Additionally, some lecture notes (and problems to be added later) assume you have access to MATLAB along with the communications, phased array and antenna toolboxes.

#### Lecture Sequence

The tentative plan for the lectures are below. Right now, only a few lectures have full material. We will be hoping to add to this material over the course of the semester. Other topics may be added at the end depending on time.

- Course Introduction
- Unit 1. Basics of Antennas and Free-space Propagation
  - Lecture: [PDF] [PPT]
  - Demo: Calculating and displaying antenna patterns [PDF] [Matlab]
  - Problems: [PDF] [Latex]
  - Lab: Simulating a 28 GHz antenna for a UAV [PDF] [Matlab]



### MATLAB

□ Most labs, demos and in-class exercises will be in MATLAB

- Some parts may also use Python
- Download the latest MATLAB

□NYU students can get this for free:

- <u>https://www.mathworks.com/academia/tah-portal/new-york-university-618777.html</u>
- Make sure you get R2020B (Latest version)

Communications, Antenna and Phased Array Toolboxes

- $\,\circ\,$  Very powerful set of tools for simulating wireless systems
- Building blocks for all common parts
- Antennas, phased arrays
- Channels, modulators, demod, coding, decoding, ...
- Can integrate with Simulink
- Can even export to HDL for synthesis

#### OFDM with User-Specified Pilot Indices

This example shows how to construct an orthogonal frequency division modulation (OFDM) n transmission over a  $3x^2$  channel, pilot indices are created for each of the three transmit anter

Create an OFDM modulator object having five symbols, three transmit antennas, and length s

ofdmMod = comm.OFDMModulator('FFTLength',256, ...
'NumGuardBandCarriers',[12; 11], ...
'NumSymbols', 5, ...
'NumTransmitAntennas', 3, ...
'PilotInputPort',true, ...
'Windowing', true, ...
'WindowLength', 6);

Specify pilot indices for even and odd symbols for the first transmit antennal

pilotIndOdd = [20; 58; 96; 145; 182; 210]; pilotIndEven = [35; 73; 111; 159; 197; 225];

pilotIndicesAnt1 = cat(2, pilotIndOdd, pilotIndEven, pilotIndOdd, ... pilotIndEven, pilotIndOdd);

Generate nilot indices for the second and third antennas based on the indices specified for th



### MATLAB Live Editor

- Some course material MATLAB Live Editor
  - Will be used for in-class exercises, some labs
- Similar to Pyhton jupyter notebook
  - All code and text cells
  - Rich content and links
  - $^{\circ}~$  But you need to view them in MATLAB IDE
  - Cannot view in browser

#### Antenna and Free-Space Propagation In-Class Exercises

These exercises follow the lectures and are to be done at the end of each section.

#### Problem 1: Computing Wavelength and E-Field Amplitude Suppose that an EM-plane wave:

- Power flux density is 1 nW/m<sup>2</sup>
- Freq = 2.3 GHz

Print the:

- Maximum E-field value
- Wavelength. You may use the physconst('Lightspeed') command to get the speed of light.

Make sure you print the units.

% TODO





## Grading

#### Grading:

- 25% Homework (including MATLAB exercises)
- 25% Midterm 1, 25% Midterm 2
- 25% Project

Exams: Midterms will be given remotely

- $^{\circ}\,$  Take home. Approximately one day to complete.
- May use any material in the class or Internet
- Just cannot talk to a friend





### Project

#### Groups of two

Any topic of your interest in the area of wireless

Example:

° 802.11ad, LTE, 5G, ...

Does not need to be original research.

• Can be a solid implementation of something standard with a comprehensive evaluation.

□Should involve some extensive simulation

- $^{\circ}\,$  You need a comprehensive simulation of at least one component
- Better yet, some experimental component
- $^{\circ}~$  Code will be graded for quality

□Will give presentation in final lecture





### **Project Grading**

#### Formulation

• How well did you formulate the problem? Was it clear? What were you trying to achieve?

#### Approach and Design

• Does your approach properly solve your problem? Is the design logical? Is the design robust?

#### Evaluation and Interpretation

- How did you evaluate the approach? Were the metrics correct? What were the test assumptions?
- Did you test against alternative approaches?

#### Implementation

• Did the software work? Was it well-structured, commented. How modular is it?

#### Presentation

- Were the ideas clear? Were all the details conveyed. Did you highlight the main points?
- You can select a number of formats. Whatever makes sense. A github page

#### Bonus

Given for particularly hard / novel research





### Many Resources for Your Projects

□ You will simulate an end-to-end system of your choice

□Your project should comprehensively test at least one component

• Ex: equalization, effect of phase noise, ...

□ Many great resources:

- MATLAB 5G toolbox
- MATLAB HDL generator
- Orbit testbed in Rutgers
- ADAM Pluto



